

A short information on the new major version

©PEDCO AG 2023|Applied SAFe® |

Peter Pedross – CEO & Founder, PEDCO

PEDCO – Bringing Lean-Agile Organizations to Life

Page 1

1





2



Main Changes in SAFe and Applied SAFe

1 Strengthening the foundation for Business Agility
2 Empowering teams and clarifying responsibilities
3 Accelerating value flow
4 Enhancing Business Agility with SAFe across the business
5 Building the future with Al, Big Data and Cloud

Delivering better outcomes with measure and grow and OKRs

© Sooled Anile Inc

All content of SAFe 6.0 has been implemented and updated in Applied SAFe 6.0 Kilimanjaro. For an complete overview please visit 'What's new in SAFe 6.0' - training content in Applied SAFe Enterprise.

©PEDCO AG 2023|Applied SAFe® |

PEDCO – Bringing Lean-Agile Organizations to Life

Page 3

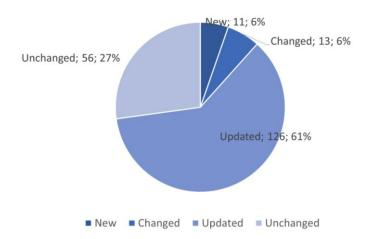
3

Role based learning: Measure of change



SAFe 6.0 Reference Model

Difference to SAFe 5.1 of total 206 SAFe Content pages, where as



All content of SAFe 6.0 has been implemented and updated in Applied SAFe 6.0 Kilimanjaro. For a complete overview please visit 'What's new in SAFe 6.0'
- training content in Applied SAFe Enterprise.

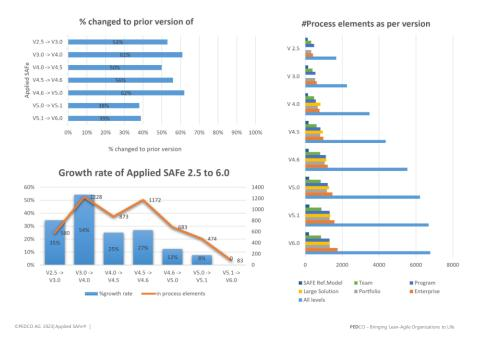
©PEDCO AG 2023|Applied SAFe® |

PEDCO – Bringing Lean-Agile Organizations to Life

ruge 4



Growth and change rates

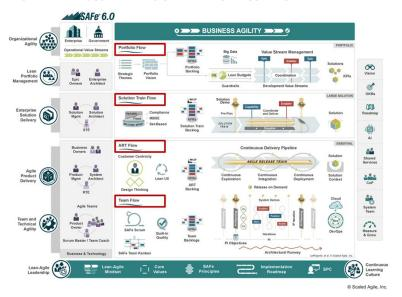


5

New Flow Articles



ALL FLOW-ARTICLES HAVE BEEN MODELED AS PRACTICES AND EXPLAIN HOW THE VARIOUS ELEMENTS OF APPLIED SAFE CONNECT



©PEDCO AG 2023|Applied SAFe® |

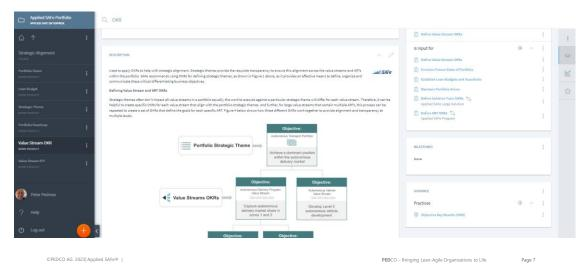
PEDCO – Bringing Lean-Agile Organizations to Life

Page 6

Value Stream KPI's, OKRs, Strategic Themes



- · Value Stream KPI's, OKR and its connection to Strategic Themes has been reworked
- Existing processes changed accordingly with: new activities, tailoring and tailorable work products.
- OKR's have been modeled as an optional tailor-in part of Applied SAFe.



7

SAFe Flow Metrics



METRICS HAVE BEEN TOTALLY OVERWORKED AS THE METRICS IN 'THE SIX SAFE FLOW METRICS'

Metric	Description
Flow Distribution	The proportion of each backlog item type in the flow
Flow Velocity	Number of items completed in a given time
Flow Time	Time elapsed from when an item enters the workflow to when it is released to the customer
Flow Load	Total work-in-progress (across all steps of the flow)
Flow Efficiency	The portion of time backlog items are actively worked on to the total time elapsed
Flow Predictability	Overall planned vs. actual business value

© Scaled Agile, Inc.

Useful 'DORA'-Metrics have been move to the folder metrics/dora on each level, and can be optionally used as a tailor-in option on all levels of Applied SAFe.

©PEDCO AG 2023|Applied SAFe® |

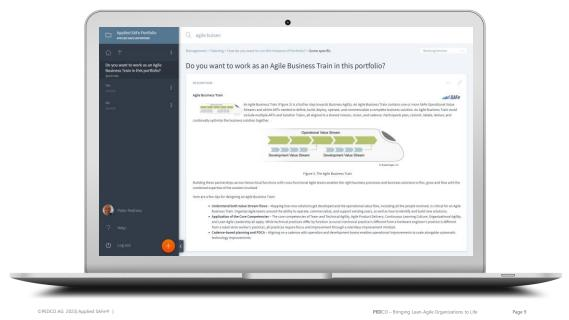
PEDCO – Bringing Lean-Agile Organizations to Life

ruge o



Agile Business Train

AGILE BUSINESS TRAIN IS AN OPTIONAL TAILOR-IN ARTEFACT

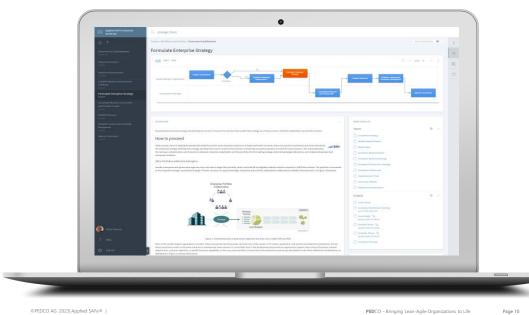


9



Enterprise Strategic Themes

UPDATED STRATEGIC THEMES AS REFLECTED IN THE REWORKED ARTICLE 'ENTERPRISE'

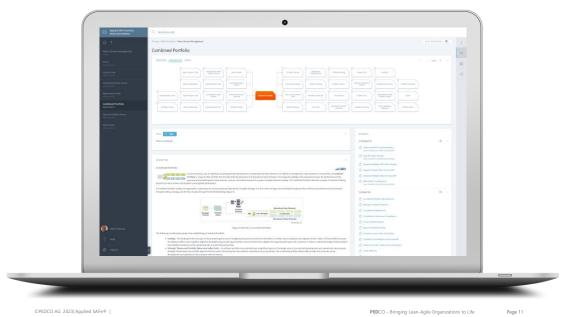


10



New Work Prodcuts: Combined Portfolio

BROM 'BUSINESS & TECHNOLOGY' ARTICLE TO REAL WORLD USAGE OF THE SAFE FRAMEWORK!



11



Applied SAFe®

A CUSTOMIZABLE IMPLEMENTATION OF SAFe® AS A LEAN QMS



©PEDCO AG 2023|Applied SAFe® |

PEDCO – Bringing Lean-Agile Organizations to Life

Page 12



Applied SAFe 6.0 New Major Version Kilimanjaro

YOUR FULLY FLEDGED ALM-TOOL AGNOSTIC IMPLEMENTATION OF SAFE AS A PROCESS MODEL

Availability: Immediate

Public webinar: Every week (2-weekly German/English)

Demo Playgrounds are up to date and ready for partners

For a online-demo or further information please get in contact with us on

www.pedco.eu or by AppliedSAFe@pedco.eu



©PEDCO AG 2023|Applied SAFe® |

PEDCO – Bringing Lean-Agile Organizations to Life

Page 13